Grade Levels: K-12

BY THE NUMBERS

Districts

south dakota DEPARTMENT OF EDUCATION

149

Schools

701

Teachers

10,005

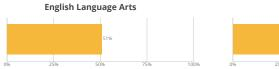
Students

137,468

SCHOOL ENROLLMENT



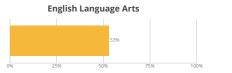
STUDENT PERFORMANCE







STUDENT PROGRESS







HIGH SCHOOL COMPLETION





ADDITIONAL STATE DETAILS

Attendance Rate

86%

Chronic **Absenteeism** Rate

22%

Dropout Rate

2%

Advanced Placement Enrollment

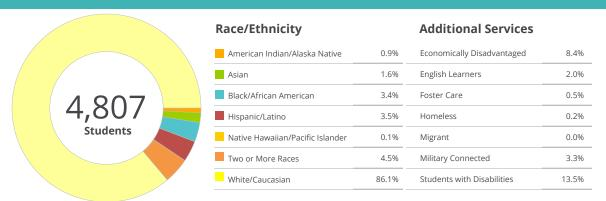
3,733

BRANDON VALLEY

Grade Levels: KG-12

Superintendent: Larson, Jarod

SCHOOL ENROLLMENT



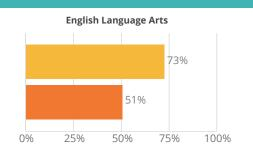
Teachers

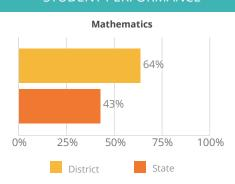
278.17

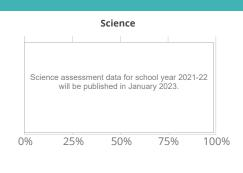
Administrators

11.80

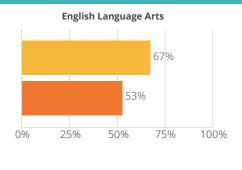
STUDENT PERFORMANCE

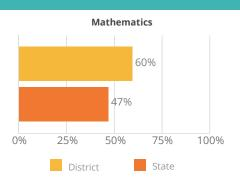


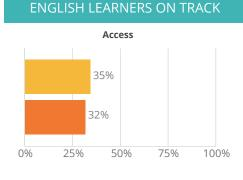




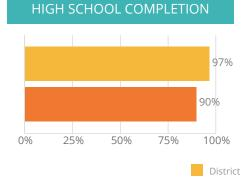
STUDENT PROGRESS

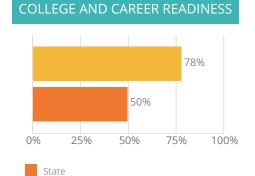






Attendance Rate





Chronic
Absenteeism
Rate



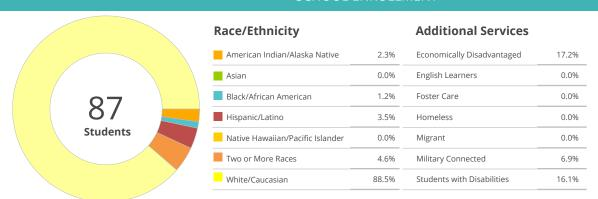
VALLEY SPRINGS ELEMENTARY

BRANDON VALLEY

Grade Levels: KG-04

SCHOOL ENROLLMENT

Principal: Tanya Palmer



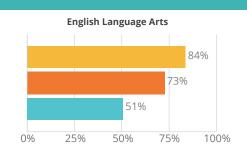
Teachers

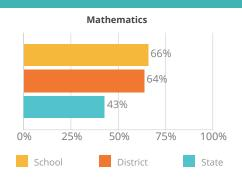
8.34


Administrators

0.50

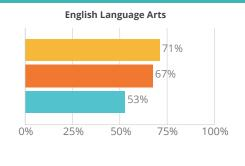
STUDENT PERFORMANCE

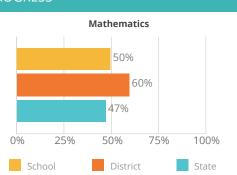






STUDENT PROGRESS





ENGLISH LEARNERS ON TRACK



OVERALL SCORE

Overall school SPI scores will not be reported in the 2021-2022 public report card, however school support designations are shown at the top of the front page for each school. SPI scores were calculated and reported only in the private report card.

Attendance Rate

95%

Chronic Absenteeism Rate

6%